

DATE ISSUED 06/09/2025

SAMPLE DETAILS

SAMPLE NAME: CR+ Full Spectrum Tincture - Ultra-Pain - Natural - 120mL - CRB251505-15 Infused, Liquid Edible

CULTIVATOR / MANUFACTURER

Business Name: License Number: Address:

SAMPLE DETAIL

Batch Number: CRB251505-15 Sample ID: 250602S035

DISTRIBUTOR / TESTED FOR

Business Name: Canna River License Number: Address:

Date Collected: 06/02/2025 Date Received: 06/02/2025 Batch Size: Sample Size: 1.0 unit Unit Mass: 120 grams per Unit Serving Size:





Scan QR code to verify authenticity of results.

CANNABINOID ANALYSIS - SUMMARY

Total THC: **207.000 mg/unit** Total CBD: **17418.360 mg/unit** Sum of Cannabinoids: 23884.320 mg/unit Total Cannabinoids: 23884.320 mg/unit $\begin{array}{l} \label{eq:constraint} \end{tabular} Total THC/CBD is calculated using the following formulas to take into account the loss of a carboxyl group during the decarboxylation step: Total THC = <math display="inline">\Delta^0.THC$ + (THCa (0.877)) Total CBD = CBD + (CBDa (0.877)) \\ \end{tabular} \end{tabular} Sum of Cannabinoids = $\Delta^0.THC$ + THCa + CBD + CBDa + CBG + CBGa + THCV + THCVa + CBC + CBCa + CBDV + CBDVa + $\Delta^{\delta}.THC$ + CBL + CBN Total Cannabinoids = $(\Delta^0.THC+0.877*THCa)$ + (CBC+0.877*CBCa) + (THCV+0.877*THCVa) + (CBC+0.877*CBCa) + (CBDV+0.877*CBCa) + $\Delta^{\delta}.THC$ + CBL + CBN \\ \end{array}

Density: 0.9604 g/mL

SAFETY ANALYSIS - SUMMARY

Pesticides:
PASS
Microbiology (PCR):
PASS

Mycotoxins: **PASS**

Foreign Material: **PASS**

Residual Solvents: **OPASS**

Heavy Metals: **PASS**

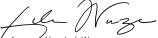
These results relate only to the sample included on this report.

This report shall not be reproduced, except in full, without written approval of the laboratory.

Sample Certification: California Code of Regulations Title 4 Division 19. Department of Cannabis Control Business and Professions Code. Reference: Sections 26100, 26104 and 26110, Business and Professions Code.

Decision Rule: Statements of conformity (e.g. Pass/Fail) to specifications are made in this report without taking measurement uncertainty into account. Where statements of conformity are made in this report, the following decision rules are applied: PASS - Results within limits/specifications, FAIL - Results exceed limits/specifications.

References: limit of detection (LOD), limit of quantification (LOQ), not detected (ND), not tested (NT), $\mu g/g = ppm, \mu g/kg = ppb$



Approved by: Josh Wurzer Job Title: Chief Compliance Officer Date: 06/09/2025

Amendment to Certificate of Analysis 250602S035-002

SC Laboratories California LLC. | 100 Pioneer Street, Suite E, Santa Cruz, CA 95060 | (866) 435-0709 | sclabs.com | C8-0000013-LIC | ISO/IES 17025:2017 PJLA Accreditation Number 87168 © 2025 SC Labs all rights reserved. Trademarks referenced are trademarks of either SC Labs or their respective owners. MKT0002 REV9 2/22 CoA ID: 250602S035-003 Summary Page





DATE ISSUED 06/09/2025

Cannabinoid Analysis

Tested by high-performance liquid chromatography with diode-array detection (HPLC-DAD).

Method: QSP 1157 - Analysis of Cannabinoids by HPLC-DAD

TOTAL THC: 207.000 mg/unit

Total THC (Δ^9 -THC+0.877*THCa)

TOTAL CBD: 17418.360 mg/unit

Total CBD (CBD+0.877*CBDa)

TOTAL CANNABINOIDS: 23884.320 mg/uni

 $\begin{array}{l} \mbox{Total Cannabinoids (Total THC) + (Total CBD) + \\ \mbox{(Total CBG) + (Total THCV) + (Total CBC) + \\ \mbox{(Total CBDV) + Δ^8-THC + CBL + CBN } \end{array}$

TOTAL CBG: 5443.080 mg/unit

Total CBG (CBG+0.877*CBGa)

TOTAL THCV: ND

Total THCV (THCV+0.877*THCVa)

TOTAL CBC: 525.960 mg/unit

Total CBC (CBC+0.877*CBCa)

TOTAL CBDV: 143.520 mg/unit

Total CBDV (CBDV+0.877*CBDVa)

CANNABINOID TEST RESULTS - 06/05/2025

COMPOUND	LOD/LOQ (mg/g)	MEASUREMENT UNCERTAINTY (mg/g)	RESULT (mg/g)	RESULT (%)
CBD	0.004/0.011	±5.4142	145.153	14.5153
CBG	0.002/0.006	±2.1999	45.359	4.5359
CBC	0.003/0.010	±0.1411	4.383	0.4383
∆ ⁹ -THC	0.040 / 0.280	±0.0947	1.725	0.1725
CBDV	0.002/0.012	±0.0488	1.196	0.1196
CBN	0.001/0.007	±0.0233	0.811	0.0811
CBL	0.003/0.010	±0.0151	0.409	0.0409
∆ ⁸ -THC	0.01/0.02	N/A	ND	ND
THCa	0.020/0.100	N/A	ND	ND
ni тнсv	0.002/0.012	N/A	ND	ND
THCVa	0.002/0.019	N/A	ND	ND
CBDa	0.001/0.026	N/A	ND	ND
CBDVa	0.001/0.018	N/A	ND	ND
CBGa	0.002/0.007	N/A	ND	ND
CBCa	0.001/0.015	N/A	ND	ND
SUM OF CANNA	BINOIDS		199.036 mg/g	19.9036%

Unit Mass: 120 grams per Unit

Δ^{9} -THC per Unit	207.000 mg/unit
Total THC per Unit	207.000 mg/unit
CBD per Unit	17418.360 mg/unit
Total CBD per Unit	17418.360 mg/unit
Sum of Cannabinoids per Unit	23884.320 mg/unit
Total Cannabinoids per Unit	23884.320 mg/unit

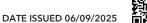
DENSITY TEST RESULT

0.9604 g/mL

Tested 06/05/2025

Method: QSP 7870 - Sample Preparation





Pesticide Analysis

Pesticide and plant growth regulator analysis utilizing high-performance liquid chromatography-mass spectrometry (HPLC-MS) or gas chromatography-mass spectrometry (GC-MS).

*GC-MS utilized where indicated.

Method: QSP 1212 - Analysis of Pesticides and Mycotoxins by LC-MS or QSP 1213 - Analysis of Pesticides by GC-MS

PESTICIDE TEST RESULTS - 06/04/2025 🔗 PASS

COMPOUND	LOD/LOQ (µg/g)	ACTION LIMIT (µg/g)	MEASUREMENT UNCERTAINTY (µg/g)	RESULT (µg/g)	RESULT
Abamectin	0.03/0.10	0.3	N/A	ND	PASS
Acephate	0.02/0.07	5	N/A	ND	PASS
Acequinocyl	0.02/0.07	4	N/A	ND	PASS
Acetamiprid	0.02/0.05	5	N/A	ND	PASS
Aldicarb	0.03/0.08	≥LOD	N/A	ND	PASS
Azoxystrobin	0.02/0.07	40	N/A	ND	PASS
Bifenazate	0.01/0.04	5	N/A	ND	PASS
Bifenthrin	0.02/0.05	0.5	N/A	ND	PASS
Boscalid	0.03/0.09	10	N/A	ND	PASS
Captan	0.19/0.57	5	N/A	ND	PASS
Carbaryl	0.02/0.06	0.5	N/A	ND	PASS
Carbofuran	0.02/0.05	≥LOD	N/A	ND	PASS
Chlorantraniliprole	0.04/0.12	40	N/A	ND	PASS
Chlordane*	0.03/0.08	≥LOD	N/A	ND	PASS
Chlorfenapyr*	0.03/0.10	≥LOD	N/A	ND	PASS
Chlorpyrifos	0.02/0.06	≥LOD	N/A	ND	PASS
Clofentezine	0.03/0.09	0.5	N/A	ND	PASS
Coumaphos	0.02/0.07	≥LOD	N/A	ND	PASS
Cyfluthrin	0.12/0.38	1	N/A	ND	PASS
Cypermethrin	0.11/0.32	1	N/A	ND	PASS
Daminozide	0.02/0.07	≥ LOD	N/A	ND	PASS
Diazinon	0.02/0.05	0.2	N/A	ND	PASS
Dichlorvos (DDVP)	0.03/0.09	≥LOD	N/A	ND	PASS
Dimethoate	0.03/0.08	≥LOD	N/A	ND	PASS
Dimethomorph	0.03/0.09	20	N/A	ND	PASS
Ethoprophos	0.03/0.10	≥LOD	N/A	ND	PASS
Etofenprox	0.02/0.06	≥LOD	N/A	ND	PASS
Etoxazole	0.02/0.06	1.5	N/A	ND	PASS
Fenhexamid	0.03/0.09	10	N/A	ND	PASS
Fenoxycarb	0.03/0.08	≥LOD	N/A	ND	PASS
Fenpyroximate	0.02/0.06	2	N/A	ND	PASS
Fipronil	0.03/0.08	≥LOD	N/A	ND	PASS
Flonicamid	0.03/0.10	2	N/A	ND	PASS
Fludioxonil	0.03/0.10	30	N/A	ND	PASS
Hexythiazox	0.02/0.07	2	N/A	ND	PASS
Imazalil	0.02/0.06	≥LOD	N/A	ND	PASS
Imidacloprid	0.04/0.11	3	N/A	ND	PASS
Kresoxim-methyl	0.02/0.07	1	N/A	ND	PASS
Malathion	0.03/0.09	5	N/A	ND	PASS
Metalaxyl	0.02/0.07	15	N/A	ND	PASS
Methiocarb	0.02 / 0.07	≥ LOD	N/A	ND	PASS

Continued on next page

SC Laboratories California LLC. | 100 Pioneer Street, Suite E, Santa Cruz, CA 95060 | (866) 435-0709 | sclabs.com | C8-0000013-LIC | ISO/IES 17025:2017 PJLA Accreditation Number 87168 © 2025 SC Labs all rights reserved. Trademarks referenced are trademarks of either SC Labs or their respective owners. MKT0002 REV9 2/22 CoA ID: 250602S035-003 Page 3 of 6





DATE ISSUED 06/09/2025

Pesticide Analysis Continued

PESTICIDE TEST RESULTS - 06/04/2025 continued 🔗 PASS

COMPOUND	LOD/LOQ (µg/g)	ACTION LIMIT (µg/g)	MEASUREMENT UNCERTAINTY (μg/g)	RESULT (µg/g)	RESULT
Methomyl	0.03/0.10	0.1	N/A	ND	PASS
Mevinphos	0.03/0.09	≥LOD	N/A	ND	PASS
Myclobutanil	0.03/0.09	9	N/A	ND	PASS
Naled	0.02/0.07	0.5	N/A	ND	PASS
Oxamyl	0.04/0.11	0.2	N/A	ND	PASS
Paclobutrazol	0.02/0.05	≥LOD	N/A	ND	PASS
Parathion-methyl	0.03/0.10	≥LOD	N/A	ND	PASS
Pentachloronitro- benzene (Quintozene)*	0.03/0.09	0.2	N/A	ND	PASS
Permethrin	0.04/0.12	20	N/A	ND	PASS
Phosmet	0.03/0.10	0.2	N/A	ND	PASS
Piperonyl Butoxide	0.02/0.07	8	N/A	ND	PASS
Prallethrin	0.03/0.08	0.4	N/A	ND	PASS
Propiconazole	0.02/0.07	20	N/A	ND	PASS
Propoxur	0.03/0.09	≥LOD	N/A	ND	PASS
Pyrethrins	0.04/0.12	1	N/A	ND	PASS
Pyridaben	0.02/0.07	3	N/A	ND	PASS
Spinetoram	0.02/0.07	3	N/A	ND	PASS
Spinosad	0.02/0.07	3	N/A	ND	PASS
Spiromesifen	0.02/0.05	12	N/A	ND	PASS
Spirotetramat	0.02/0.06	13	N/A	ND	PASS
Spiroxamine	0.03/0.08	≥ LOD	N/A	ND	PASS
Tebuconazole	0.02/0.07	2	N/A	ND	PASS
Thiacloprid	0.03 / 0.10	≥LOD	N/A	ND	PASS
Thiamethoxam	0.03 <mark>/0.10</mark>	4.5	N/A	ND	PASS
Trifloxystrobin	0.0 <mark>3 / 0.08</mark>	30	N/A	ND	PASS

ູ້ϔ Mycotoxin Analysis

Mycotoxin analysis utilizing high-performance liquid chromatography-mass spectrometry (HPLC-MS).

 $\ensuremath{\textbf{Method:}}\xspace$ QSP 1212 - Analysis of Pesticides and Mycotoxins by LC-MS

MYCOTOXIN TEST RESULTS - 06/04/2025 O PASS

COMPOUND	LOD/LOQ (µg/kg)	ACTION LIMIT (µg/kg)	MEASUREMENT UNCERTAINTY (µg/kg)	RESULT (µg/kg)	RESULT
Aflatoxin B1	2.0/6.0		N/A	ND	
Aflatoxin B2	1.8/5.6		N/A	ND	
Aflatoxin G1	1.0/3.1		N/A	ND	
Aflatoxin G2	1.2 / 3.5		N/A	ND	
Ochratoxin A	6.3 <mark>/19.2</mark>	20	N/A	ND	PASS
Total Aflatoxin		20		ND	PASS



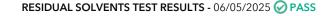


DATE ISSUED 06/09/2025



Residual Solvent analysis utilizing gas chromatography-mass spectrometry (GC-MS).

Method: QSP 1204 - Analysis of Residual Solvents by GC-MS



COMPOUND	LOD/LOQ (µg/g)	ACTION LIMIT (µg/g)	MEASUREMENT UNCERTAINTY (μg/g)	RESULT (µg/g)	RESULT
Propane	10/20	5000	N/A	ND	PASS
n-Butane	10/50	5000	N/A	ND	PASS
n-Pentane	20/50	5000	N/A	ND	PASS
n-Hexane	2/5	290	N/A	ND	PASS
n-Heptane	20/60	5000	±3.8	127	PASS
Benzene	0.03/0.09	1	N/A	ND	PASS
Toluene	7/21	890	N/A	ND	PASS
Total Xylenes	50/160	2170	N/A	ND	PASS
Methanol	50/200	3000	N/A	ND	PASS
Ethanol	20/50	5000	N/A	ND	PASS
2-Propanol (Isopropyl Alcohol)	10/40	5000	N/A	ND	PASS
Acetone	20/50	5000	N/A	ND	PASS
Ethyl Ether	20/50	5000	N/A	ND	PASS
Ethylene Oxide	0.3/0.8	1	N/A	ND	PASS
Ethyl Acetate	20/60	5000	N/A	ND	PASS
Chloroform	0.1/0.2	1	N/A	ND	PASS
Dichloromethane (Methylene Chloride)	0.3/0.9	1	N/A	ND	PASS
Trichloroethylene	0.1/0.3	1	N/A	ND	PASS
1,2-Dichloroethane	0.05 / 0.1	1	N/A	ND	PASS
Acetonitrile	2/7	410	N/A	ND	PASS

HEAVY METALS TEST RESULTS - 06/05/2025 🔗 PASS

COMPOUND	LOD/LOQ (µg/g)	ACTION LIMIT (µg/g)	MEASUREMENT UNCERTAINTY (µg/g)	RESULT (µg/g)	RESULT
Arsenic	0.02 / <mark>0.1</mark>	1.5	N/A	ND	PASS
Cadmium	0.02 / <mark>0.05</mark>	0.5	N/A	ND	PASS
Lead	0.0 <mark>4 / 0.1</mark>	0.5	N/A	ND	PASS
Mercury	0.00 <mark>2 / 0.01</mark>	3	N/A	ND	PASS

MICROBIOLOGY TEST RESULTS (PCR) - 06/04/2025 O PASS

COMPOUND	ACTION LIMIT	RESULT	RESULT
Salmonella spp.	Not Detected in 1g	ND	PASS
Shiga toxin-producing Escherichia coli	Not Detected in 1g	ND	PASS



Heavy Metals Analysis

Heavy metal analysis utilizing inductively coupled plasma-mass spectrometry (ICP-MS).

Method: QSP 1160 - Analysis of Heavy Metals by ICP-MS



Analysis conducted by polymerase chain reaction (PCR) and fluorescence detection of microbiological contaminants.

Method: QSP 61517 - Analysis of Microbiological Contaminants





DATE ISSUED 06/09/2025

Foreign Material Analysis

Visual analysis includes, but is not limited to, sand, soil, cinders, dirt, mold, hair, insect fragments, and mammalian excreta.

Method: QSP 1226 - Analysis of Foreign Material in Cannabis and Cannabis Products

FOREIGN MATERIAL TEST RESULTS - 06/03/2025 OPASS

COMPOUND	ACTION LIMIT	RESULT	RESULT
Hair Count	> 1 per 3 grams	0.0	PASS
Insect Fragment Count	> 1 per 3 grams	0.0	PASS
Mammalian Excreta Count	> 1 per 3 grams	0.0	PASS
Total Sample Area Covered by an Imbedded Foreign Material	>25%	None	PASS
Total Sample Area Covered by Mold	>25%	None	PASS
Total Sample Area Covered by Sand, Soil, Cinders, or Dirt	>25%	None	PASS

NOTES

Reason for Amendment: Order Detail Information Change Sample unit mass provided by client.